

Description

The Slam-It Split Drive Anchor is a one-piece, pre-formed tamper-proof anchor that is ideal for anchoring into solid concrete and stone. The Slam-It anchor is easy to install and is available in a flat head or a mushroom head.







Specifications, Listings and Approvals

Diameter: 1/4"

Material: C1018 Carbon Steel

Finish: Zinc Plating ASTM B633

Head Styles: Flat and Mushroom Head

Key Features & Benefits

- ▶ One-piece anchor is easy to install
- ▶ Tamper-proof
- ▶ Works in concrete and stone
- ▶ Flat head is best for wood to concrete applications

Applications

- ▶ Tamper-proof Applications
- ▶ Anchoring Wood to Concrete
- ▶ Light Duty Permanent Applications

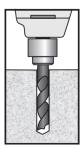
HIGH-PERFORMANCE ANCHORS

Installation Information

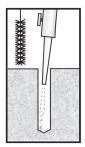
Instructions

- 1. Drill the hole using a 1/4" diameter drill bit. Drill the hole at least 1/2" deeper than the calculated embedment depth. To assure full holding power, do not ream the hole or allow the drill to wobble.
- 2. Clean the hole using compressed air and a nylon brush. A clean hole is necessary for proper performance.
- 3. Drive anchor through the fixture into the hole making sure the head is set solidly against the fixture.

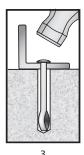
NOTE: Always wear safety glasses. Follow drill manufacturer's instructions. Use only solid carbide-tipped drill bits meeting ANSI B212.15 diameter standards.



1



2



Installation Data

Anchor Type	Anchor Dia. (in.)	Drill Bit Dia. (in.)	Fixture Clearance Hole (in.)	Head Height (in.)	Head Width (in.)
Flat head	1/4	1/4	5/16	1/8	1/2
Mushroom head	1/4	1/4	5/16	1/8	1/2

Performance Data

Ultimate and Allowable Loads (lbs.) - Normal-Weight Concrete

Anchor Embed.				Allow	/able		Ultimate						
Dia. Depth (in.)	2,000 psi		4,00	4,000 psi 6,00		0 psi	2,000 psi		4,000 psi		6,000 psi		
	(in.)	Tension	Shear	Tension	Shear	Tension	Shear	Tension	Shear	Tension	Shear	Tension	Shear
1/4	1-1/8	335	420	445	528	445	528	1340	1680	1780	2110	1780	2110

^{*}Allowable load capacities are calculated using an applied safety factor of 4:1

Load Adjustment Factors

Spacing - Tension & Shear

Ancho	1/4		
Critical S ₁	2-1/2		
Min. Spa	1-1/4		
Actual	1-1/4	0.50	
Spacing,	1-7/8	0.75	
S _{act}	2-1/2	1.00	

For tension and shear loads, the critical spacing (S_{cr}) is equal to 10 anchor diameters at which the anchor achieves 100% of load. Minimum spacing (S_{min}) is equal to 5 anchor diameters at which the anchor achieves 50% of load.

Edge Distance - Tension

Ancho	1/4		
Critical Ed	3		
Min. Spa	1-1/4		
Actual Edge Dist. C _{act}	1-1/4	0.80	
	1-7/8	0.86	
	2-1/4	0.90	
	2-1/2	0.95	
	3	1.00	

For shear loads, the critical edge distance (C_{cr}) is equal to 12 anchor diameters at which the anchor achieves 100% of load. Minimum edge distance (C_{min}) is equal to 5 anchor diameters at which the anchor achieves 80% of load.

Edge Distance - Shear

Ancho	1/4		
Critical Ed	3		
Min. Edge	1-1/4		
	1-1/4	0.50	
	1-7/8	0.69	
Actual Edge Dist.	2-1/4	0.80	
C _{act}	2-1/2	0.88	
	3	1.00	

For shear loads, the critical edge distance (C_{cr}) is equal to 12 anchor diameters at which the anchor achieves 100% of load. Minimum edge distance (C_{min}) is equal to 5 anchor diameters at which the anchor achieves 50% of load.



Order Information



Flat Head Split-Drive Anchors: Zinc-Plated Carbon Steel

Catalog No.	Anchor Size (in.)	Box Quantity	Carton Quantity	
SDF1412	1/4 x 1-1/2	100	800	
SDF1420	1/4 x 2	100	800	
SDF1422	1/4 x 2-1/2	100	800	
SDF1430	1/4 x 3	100	800	
SDF1432	1/4 x 3-1/2	100	800	
SDF1440	1/4 x 4	100	800	



Mushroom Head Split-Drive Anchors: Zinc-Plated Carbon Steel

Catalog No.	Anchor Size (in.)	Box Quantity	Carton Quantity
SDR1412	1/4 x 1-1/2	100	800
SDR1420	1/4 x 2	100	800
SDR1422	1/4 x 2-1/2	100	800
SDR1430	1/4 x 3	100	800

For more information, please contact:





Divisions of Mechanical Plastics Corp.

110 Richards Avenue • Norwalk, CT 06854

Phone: 203-857-2200

Fax: 203-857-2201 • E-mail: sales@wejit.com www.toggler.com • www.wejit.com

Slam-It[™] Split Drive Anchor, TOGGLER logo and typeface, Wej-It[®] and High-Performance Anchors[®] are trademarks of Mechanical Plastics Corp. ©2015 Mechanical Plastics Corp. Rev. 6/15

